

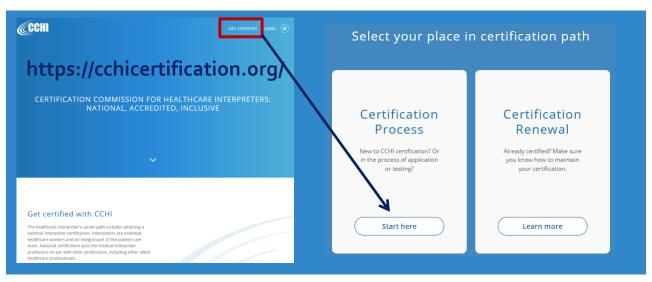
NATIONAL, ACCREDITED, INCLUSIVE

SHOOT FOR THE STARS: Logistics of the ETOE™ Exam to Obtain CoreCHI-Performance™ Certification Credential



_

Website: Info about certification



EXAM DAY LOGISTICS



3

Logistics: At the Test Center

- Bring to the test center a valid photo ID. Your name on the ID must match the name on the Notice to Schedule email.
- Plan for an appointment of about 1.5 hours
- > Arrive early so you can park, etc.
- You are NOT allowed to take anything into the testing room (no phones, bags, paper, pens, etc.).
- You are NOT allowed to take any breaks during the exam.
- > Testing is done in a private room.
- You will be given paper and pencil for note taking. You will leave all notes at the test center once done.



A proctor will be monitoring the exam.

Logistics: At the Test Center

- ➤ You will have about 15-20 minutes to test your headset and read the *Introduction* instructions. This time does <u>not</u> count towards the exam.
- The exam itself lasts 1 hour (60 minutes). Even if you don't finish after 1 hour, the exam will stop.



5

At the ETOE™ Exam

Make sure the mike is by your mouth and not above your head ©

Understand that proctors may be administering this exam for the first time, too.




Make sure you hear the audio through the headset

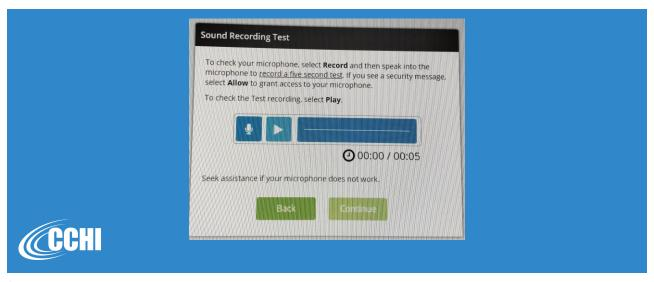
At the ETOE™ Exam



Launching the Exam

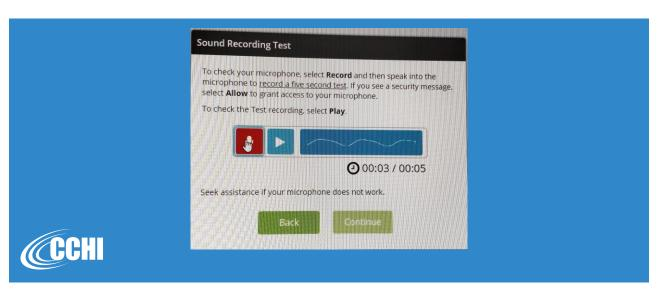


Testing Microphone & Playback

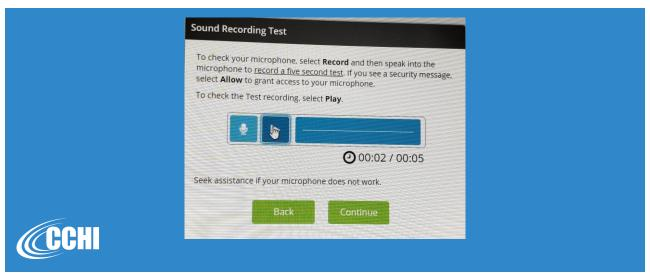


9

Testing Microphone & Playback



Testing Microphone & Playback




11

Non-disclosure Agreement



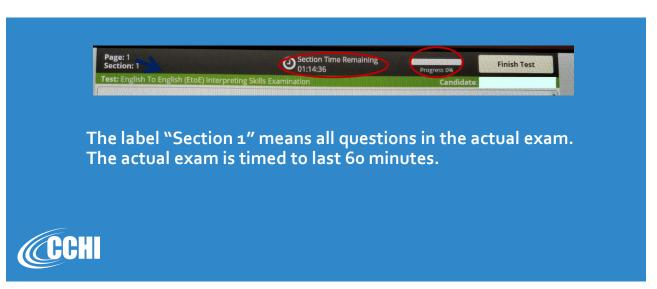
Introduction Section



When you are ready to start the actual test, click the "Start the Test" button at the bottom right.

13

Exam Top Screen Panel





ETOE™ EXAM STRUCTURE & INTERFACE

There are 23 items (i.e., questions, activities) on the exam.

15

ETOE Exam Specifications, based on JTA 2022

1. Listening Comprehension (14%), Audio-to-Audio

2. Shadowing (13%), Audio-to-Audio

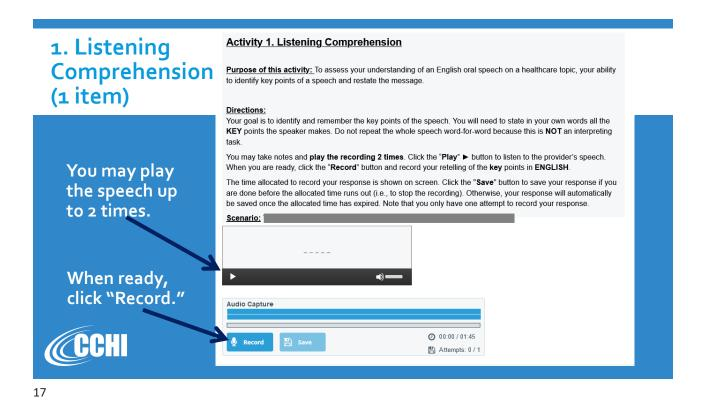
3. Memory Capacity (24%), Audio-to-Audio

4. Restate the Meaning (21%), Audio-to-Audio


5. Equivalence of Meaning (19%), Text-to-Audio

6. Reading Comprehension (9%), Text-to-Audio

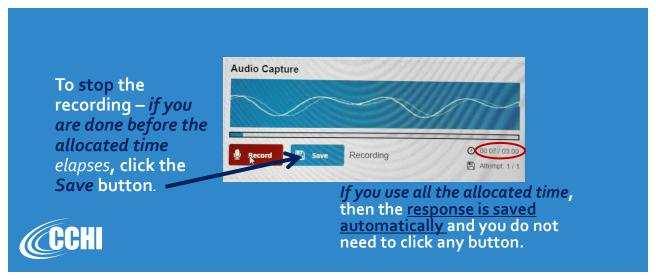
7. Speaking Skills in you Language Other Than English, Image-to-Audio



Audio Controls: Recording

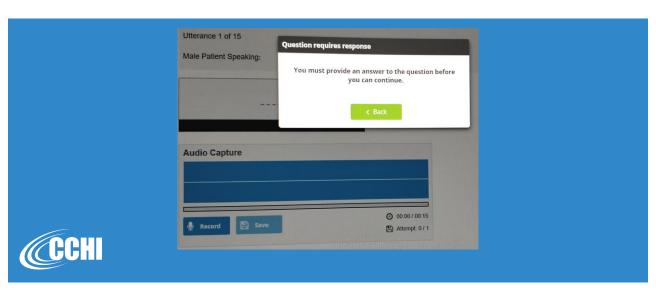


Audio Controls: Recording

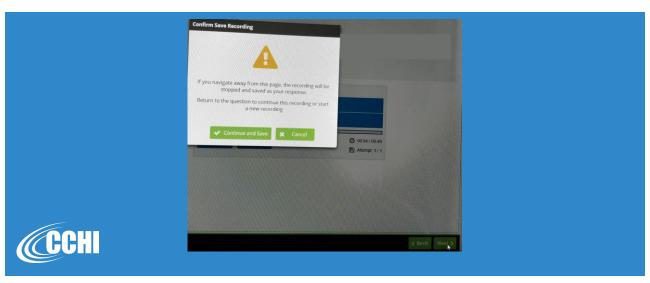


19

If you click "Next" without recording:



If you click "Next" while recording time is still running and you didn't "Save":



21

2. Shadowing(1 item)

For Shadowing,

there is only one button – *Play*. As

soon as you click

Play, you need to start repeating in English because recording starts automatically.

Activity 2: Shadowing

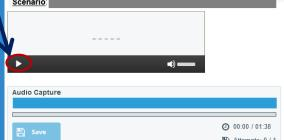
<u>Purpose of this activity:</u> To assess your ability to focus, to understand a speech in English, and to repeat it in English as accurately as possible.

Directions:

This task is **ENGLISH** to **ENGLISH**. After you click the "**Play/Record**" ▶ button, and as you listen to the English recording, **REPEAT** what you hear in **ENGLISH** <u>simultaneously</u>.

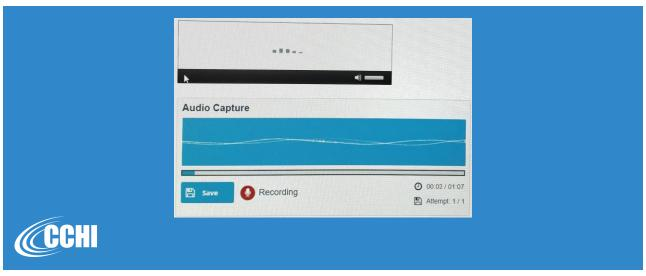
- · You will not be able to replay or pause the recording.
- . You must start REPEATING what you hear within the first 10 seconds of starting the audio.
- Try to repeat in ENGLISH everything exactly as you hear it (verbatim), without omitting, adding, or changing any
 words.
- If you stop for any reason, resume repeating what you hear as soon as possible.

The time allocated to record your response is shown on screen. Click the "Save" button to save your response if you are done before the allocated time runs out (i.e., to stop the recording). Otherwise, your response will automatically be saved once the allocated time has expired. Note that you only have one attempt to record your response.



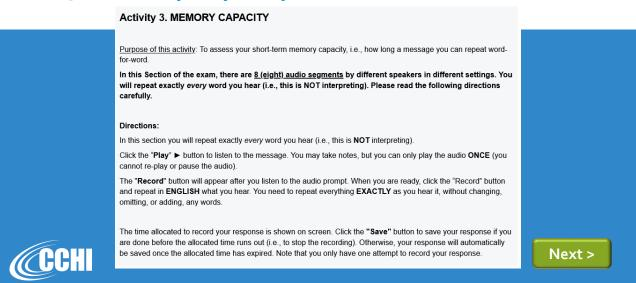


2. Shadowing

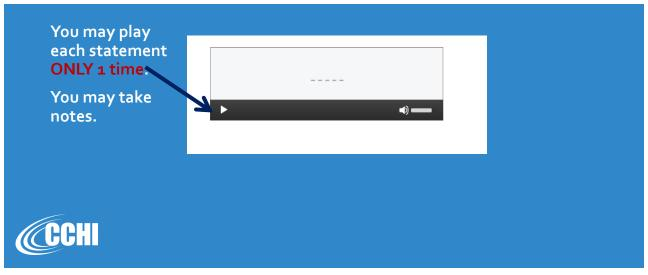


23

3. Memory Capacity (8 items)

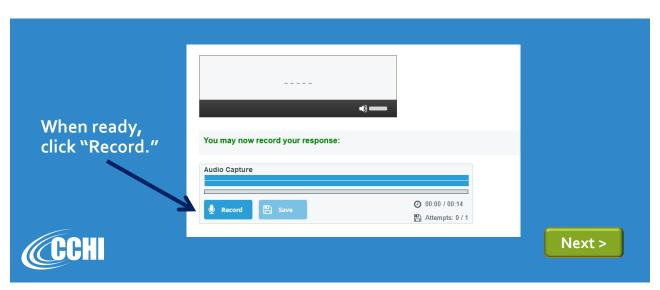


3. Memory Capacity (8 items)

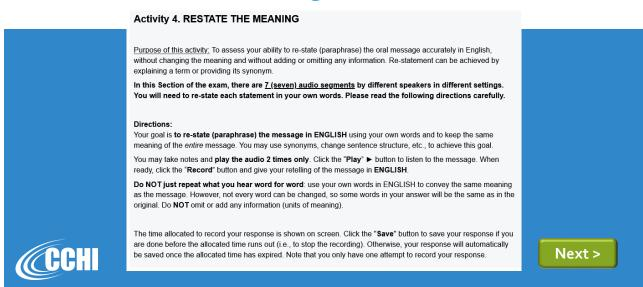


25

3. Memory Capacity (8 items)

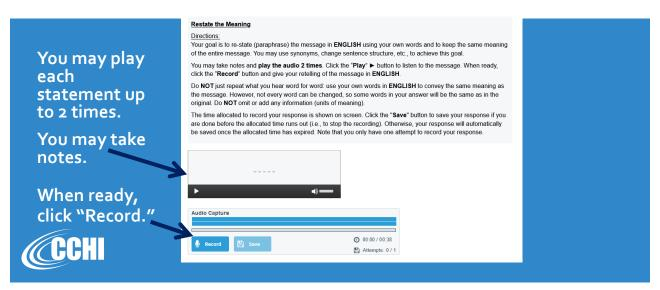


4. Restate the Message (7 items)

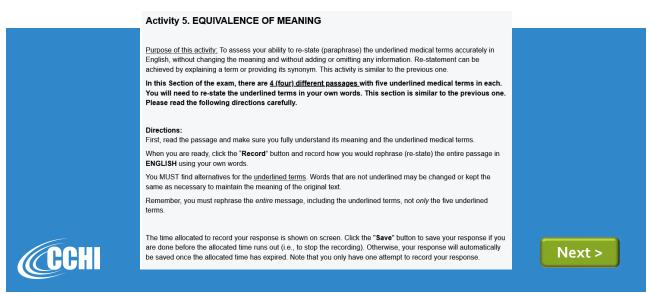


27

4. Restate the Message (7 items)

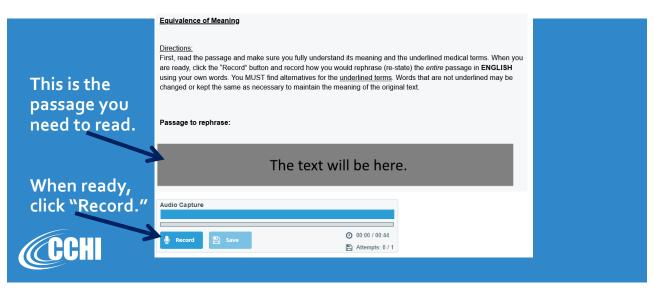


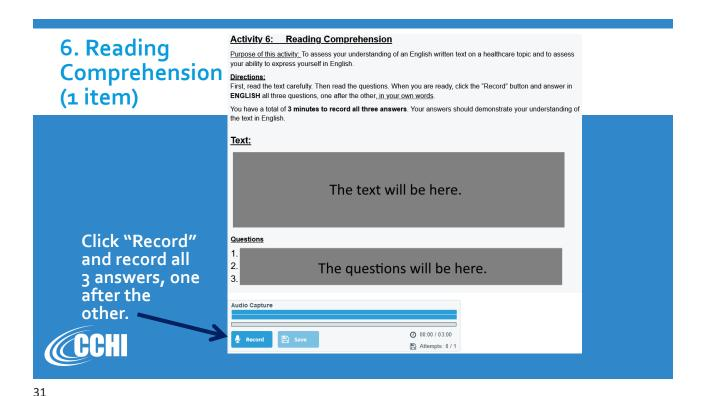
5. Equivalence of Meaning (4 items)



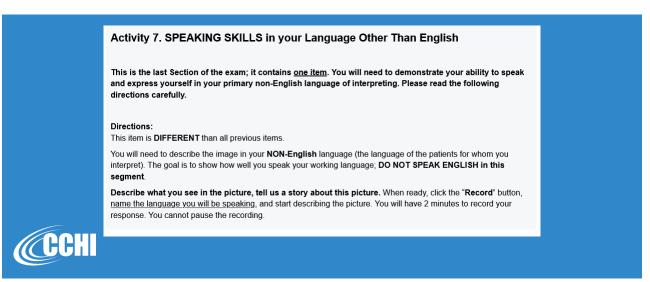
29

5. Equivalence of Meaning (4 items)

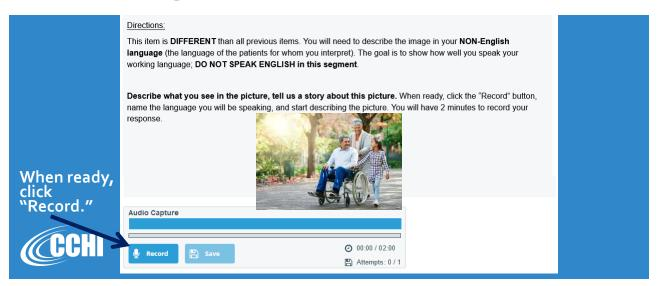




7. Speaking Skills in you Language Other Than English (1 item)



7. Speaking Skills in you Language Other Than English (1 item)

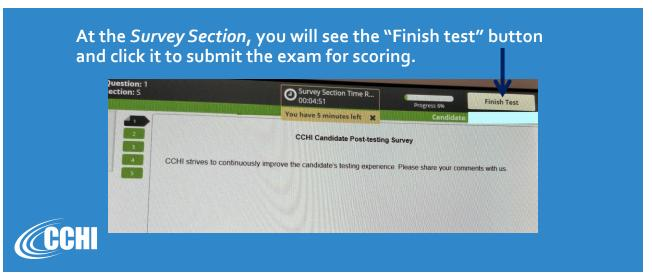


33

Submit the Exam

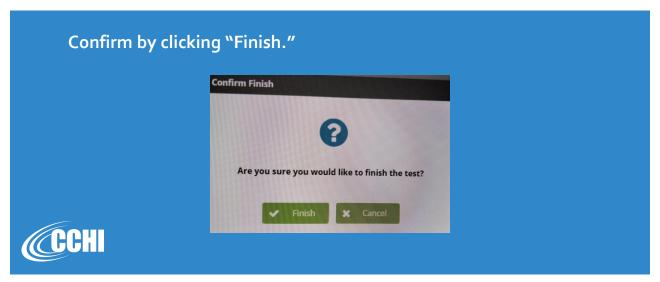


Submit the Exam



35

Submit the Exam



After the ETOE™ Exam

- The exam is scored by human raters.
- ➤ You will receive your ETOE™ Score Report <u>after the</u> rating is complete, within 6-8 weeks of the last day of the testing window.
- > CCHI also emails you your official score. This email you can see in your Profile at any time (under *Communications* tab at https://cchi.learningbuilder.com).
- You will receive the CoreCHI-P certificate within 10 days of the official score email.

37

